

Milton Corporation Ltd (MLT)

Listed Managed Investments

July 2021



WHO IS IIR?

Independent Investment Research, "IIR", is an independent investment research house based in Australia and the United States. IIR specialises in the analysis of high quality commissioned research for Brokers, Family Offices and Fund Managers. IIR distributes its research in Asia, United States and the Americas. IIR does not participate in any corporate or capital raising activity and therefore it does not have any inherent bias that may result from research that is linked to any corporate/ capital raising activity.

IIR was established in 2004 under Aegis Equities Research Group of companies to provide investment research to a select group of retail and wholesale clients. Since March 2010, IIR (the Aegis Equities business was sold to Morningstar) has operated independently from Aegis by former Aegis senior executives/shareholders to provide clients with unparalleled research that covers listed and unlisted managed investments, listed companies, structured products, and IPOs.

IIR takes great pride in the quality and independence of our analysis, underpinned by high caliber staff and a transparent, proven and rigorous research methodology.

INDEPENDENCE OF RESEARCH ANALYSTS

Research analysts are not directly supervised by personnel from other areas of the Firm whose interests or functions may conflict with those of the research analysts. The evaluation and appraisal of research analysts for purposes of career advancement, remuneration and promotion is structured so that non-research personnel do not exert inappropriate influence over analysts.

Supervision and reporting lines: Analysts who publish research reports are supervised by, and report to, Research Management. Research analysts do not report to, and are not supervised by, any sales personnel nor do they have dealings with Sales personnel

Evaluation and remuneration: The remuneration of research analysts is determined on the basis of a number of factors, including quality, accuracy and value of research, productivity, experience, individual reputation, and evaluations by investor clients.

INDEPENDENCE - ACTIVITIES OF ANALYSTS

IIR restricts research analysts from performing roles that could prejudice, or appear to prejudice, the independence of their research.

Pitches: Research analysts are not permitted to participate in sales pitches for corporate mandates on behalf of a Broker and are not permitted to prepare or review materials for those pitches. Pitch materials by investor clients may not contain the promise of research coverage by IIR.

No promotion of issuers' transactions: Research analysts may not be involved in promotional or marketing activities of an issuer of a relevant investment that would reasonably be construed as representing the issuer. For this reason, analysts are not permitted to attend "road show" presentations by issuers that are corporate clients of the Firm relating to offerings of securities or any other investment banking transaction from that our clients may undertake from time to time. Analysts may, however, observe road shows remotely, without asking questions, by video link or telephone in order to help ensure that they have access to the same information as their investor clients.

Widely-attended conferences: Analysts are permitted to attend and speak at widely-attended conferences at which our firm has been invited to present our views. These widely-attended conferences may include investor presentations by corporate clients of the Firm.

Other permitted activities: Analysts may be consulted by Firm sales personnel on matters such as market and industry trends, conditions and developments and the structuring, pricing and expected market reception of securities offerings or other market operations. Analysts may also carry out preliminary due diligence and vetting of issuers that may be prospective research clients of ours.

INDUCEMENTS AND INAPPROPRIATE INFLUENCES

IIR prohibits research analysts from soliciting or receiving any inducement in respect of their publication of research and restricts certain communications between research analysts and personnel from other business areas within the Firm including management, which might be perceived to result in inappropriate influence on analysts' views.

Remuneration and other benefits: IIR procedures prohibit analysts from accepting any remuneration or other benefit from an issuer or any other party in respect of the publication of research and from offering or accepting any inducement (including the selective disclosure by an issuer of material information not generally available) for the publication of favourable research. These restrictions do not preclude the acceptance of reasonable hospitality in accordance with the Firm's general policies on entertainment, gifts and corporate hospitality.

DISCLAIMER

This publication has been prepared by Independent Investment Research (Aust) Pty Limited trading as Independent Investment Research ("IIR") (ABN 11 152 172 079), an corporate authorised representative of Australian Financial Services Licensee (AFSL no. 410381. IIR has been commissioned to prepare this independent research report (the "Report") and will receive fees for its preparation. Each company specified in the Report (the "Participants") has provided IIR with information about its current activities. While the information contained in this publication has been prepared with all reasonable care from sources that IIR believes are reliable, no responsibility or liability is accepted by IIR for any errors, omissions or misstatements however caused. In the event that updated or additional information is issued by the "Participants", subsequent to this publication and may change without notice. IIR and each Participant in the Report, their officers, agents and employees exclude all liability whatsoever, in negligence or otherwise, for any investment. Any opinion contained in the Report is unsolicited general information only. Neither IIR nor the Participants are aware that any recipient intends to rely on this Report or of the manner in which a recipient intends to use it. In preparing our information, it is not possible to take into consideration the investment objectives, financial situation or particular needs of any individual recipient. Investors should obtain individual financial advice from their investment advisor to determine whether opinions or recommendations (if any) contained in this publication are appropriate to their investment objectives, financial it is not insteaded for any person(s) who is resident of any other country. This document does not constitute an offer of services in jurisdictions where IIR or its affiliates do not have the necessary licenses. IIR and/or the Participant, their officers, employees or its related bodies corporate may, from time to time hold positions in any securities

IIR, its officers, employees and its related bodies corporate have not and will not receive, whether directly or indirectly, any commission, fee, benefit or advantage, whether pecuniary or otherwise in connection with making any statements and/or recommendation (if any), contained in this Report. IIR discloses that from time to time it or its officers, employees and related bodies corporate may have an interest in the securities, directly or indirectly, which are the subject of these statements and/or recommendations (if any) and may buy or sell securities in the companies mentioned in this publication; may affect transactions which may not be consistent with the statements and/or recommendations (if any) in this publication; may have directorships in the companies mentioned in this publication; and/or may perform paid services for the companies that are the subject of such statements and/or recommendations (if any).

However, under no circumstances has IIR been influenced, either directly or indirectly, in making any statements and/or recommendations (if any) contained in this Report. The information contained in this publication must be read in conjunction with the Legal Notice that can be located at http://www.independentresearch.com.au/Public/Disclaimer.aspx.

THIS IS A COMMISSIONED RESEARCH REPORT.

The research process includes the following protocols to ensure independence is maintained at all times:

- 1) The research process has complete editorial independence from the company and this is included in the contract with the company;
- 2) Our analyst has independence from the firm's management, as in, management/ sales team cannot influence the research in any way;
- 3) Our research does not provide a recommendation, in that, we do not provide a "Buy, Sell or Hold" on any stocks. This is left to the Adviser who knows their client and the individual portfolio of the client.
- 4) Our research process for valuation is usually more conservative than what is adopted in Broking firms in general sense. Our firm has a conservative bias on assumptions provided by management as compared to Broking firms.
- 5) All research mandates are settled upfront so as to remove any influence on ultimate report conclusion;
- 6) All staff are not allowed to trade in any stock or accept stock options before, during and after (for a period of 6 weeks) the research process.

For more information regarding our services please refer to our website www.independentresearch.com.au.





Milton Corporation Ltd (MLT)

Rating



LMI Type

Listed Investment Company
Investment Area
Australia
Investment Assets
Listed companies
Investment Sectors
Diversified

Key Investment Information (30 June 2021)		
Price (\$)	6.30	
Market cap (\$M)	4,247.7	
Shares on issue (M)	674.2	
Options on issue (M)	0.0	
Shares traded (\$M p.a)	466.4	
12-month L/H (\$)	4.01/6.50	
Listing date	April 1962	
Fees		
Management Expense Ratio (%)	0.14	
Performance incentives (%)	na	

Premium/Discount to Pre-tax NTA	
As at 30 June 2021	14.5%
3 year average	-3.3%

Dividend Yield*	%
FY19	3.5%
FY20	2.8%
FYTD21	2.2%

*Based on the share price at 30 June 2021 and dividends declared for the respective FY peirod. FY21 includes the recently declared final dividend for FY21.

Largest Shareholders	%
Washington H Soul Pattinson & Company Limited	3.3
Higlett Pty Ltd	2.5
As at 30 Jun	e 2021

COMPANY OVERVIEW

MLT is a Listed Investment Company with a long history, listing on the ASX in 1958. MLT is a long-term investor in a portfolio of domestic companies, trusts, interest-bearing securities and real property.

INVESTMENT OBJECTIVE

MLT's objective is to provide investors with a growing, fully franked dividend income stream over time and long-term capital appreciation, through exposure to ASX-listed companies that are well managed, have a profitable history and carry expectations of sound dividend growth.

STYLE AND PROCESS

MLT uses bottom-up fundamental analysis to identify attractive investments. The company has a long-term focus, therefore portfolio churn is low and capital profits are reinvested. MLT combines in-house and external research to develop company models. The investment team has a focus on liaising with the company management to gauge the quality of management. Investment proposals are ratified by an investment committee, which consists of most of the board and the chief executive.

PORTFOLIO CHARACTERISTICS

MLT's portfolio is diversified with 75 stocks at June-end. While the portfolio will not mimic the market index, the portfolio will typically provide returns in line with the market over the long-term, as highlighted by the low Tracking Error. Given the income focus of the Company, the portfolio is typically weighted to large cap stocks that offer attractive dividend income. The portfolio's largest holding at June-end was CBA with an 8.5% portfolio weighting. The company holds a significant overweight position in SOL, one of the largest shareholders of the Company. We note that the Company has not added to the investment over the last few years. The increased weighting in the portfolio is a result of the performance of the company. MLT can take high conviction positions in companies it has identified as attractive, and as such, the portfolio may have a higher tracking error than some of its peers.

.....

INDEPENDENT INVESTMENT RESEARCH COMMENTS

MLT is the third largest LIC on the ASX with a market cap of over \$4 billion. It offers investors access to a portfolio of ASX-listed securities and other investments at low cost, with a management fee of just 0.14%. The company has a multi-decade history with a highly experienced board and a proven, well established investment process. While the portfolio will vary from the performance of the benchmark index (ASX All Ordinaries Accumulation Index) over shorter periods, over the long-term the portfolio has performed largely in line with the market. Up until the disruptions in 2020, the Company had a history of achieving its goal of providing a growing dividend stream over time. As a result of a reduction in dividends in the portfolio throughout 2020, the Board took the position to cut the final FY20 dividend and the subsequent interim divided. On 23 July, the Company declared a final dividend for FY21 of 8 cents per share, fully franked. This compares to the final dividend of 8.5 cents per share in FY20. On 22 June 2021, the Company announced it had entered into a Scheme Implementation Arrangement with Washington H. Soul Pattinson (ASX: SOL) under which SOL will acquire 100% of the MLT shares that it does not already own. The offer involves SOL acquiring the MLT shares at a 10% premium to the pre-tax NTA, adjusted for dividends, at the calculation date. At the time of the announcement the offer represented \$6.00 per MLT share. See Proposed Merger Section below for details regarding the proposal as well as considerations for MLT shareholders. The Company was trading at a significant premium as at 30 June 2021 on the back of the announcement of the merger proposal, given the value of the proposal implied a value above the share price prior to the announcement. A Scheme Booklet is expected to be distributed in August with further information.

SECTOR BREAKDOWN

Sector	30 June 2021
Banks	18.9%
Other Financials	12.3%
Materials	12.1%
Consumer Discretionary	9.8%
Energy	9.6%
Industrials	9.0%
Health Care	6.5%
Consumer Staples	5.3%
Insurance	3.8%
Real Estate	3.6%
Communication Services	3.6%
Utilities	1.3%
Information Technology	0.8%
Cash	2.1%
Other Assets	1.3%

Historical Dividends



Board of Directors		
Robert Millner	Chairman (Non-Executive)	
Brendan O'Dea	Managing Director/Chief Executive Officer	
lan Pollard	Director (Non- Executive)	
Graeme Crampton	Director (Non- Executive)	
Justine Jarvinen	Director (Non Executive)	
Kevin Eley	Director (Non-Executive)	

PERFORMANCE ANALYTICS

3 month	1 year	3 year p.a	5 year p.a
10.0%	33.2%	9.3%	9.7%
34.9%	59.1%	15.6%	12.6%
8.7%	30.2%	10.3%	11.5%
4.4%	3.2%	3.4%	2.9%
	10.0% 34.9% 8.7%	10.0% 33.2% 34.9% 59.1% 8.7% 30.2%	10.0% 33.2% 9.3% 34.9% 59.1% 15.6% 8.7% 30.2% 10.3%

Note: All pre-tax NTA figures are after tax on realised gains and before tax on unrealised gains.

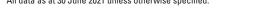
OTHER DATA

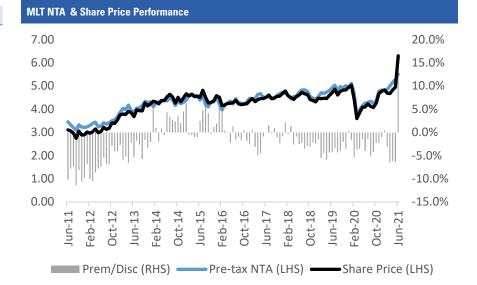
- Dividend policy Target payout is 90% to 95% of underlying profit (excludes special dividends).
- Capital management policy MLT will offer share purchase plans and has acquired unlisted investment companies to expand its capital base.
- LIC tax concessions Yes
- **DRP available** Yes

MLT's Portfolio (Top 10) Weighting

Code	Portfolio (%)	All Ords (%)
CBA	8.5%	7.2%
SOL	8.3%	0.3%
WBC	7.0%	3.9%
MQG	6.9%	2.3%
BHP	6.4%	5.8%
CSL	4.6%	5.3%
WES	4.6%	2.7%
NAB	3.5%	3.5%
APE	3.0%	0.2%
WOW	3.0%	2.0%
	55.8%	33.2%

Source all figures: MLT/Independent Investment Research/IRESS. All data as at 30 June 2021 unless otherwise specified.





Indicative Timetable

Expected Date	Event
Early August 2021	First Court Hearing
Early August 2021	Scheme Booklet
Mid September 2021	Scheme Meeting for proposed transaction
Late September 2021	Second Court Hearing
Late September 2021	Scheme Effective Date
Late September 2021	MLT shares suspended from trading
Late September 2021	Scheme record date
Early October 2021	Implementation Date
Early October 2021	Exepcted payment of Special Dividend to MLT shareholders
Early October 2021	Expected payment of SOL final dividend

PROPOSED MERGER WITH WASHINGTON H. SOUL PATTINSON

On 22 June 2021, MLT announced it had entered into a Scheme Implementation Arrangement with Washington H. Soul Pattinson (ASX: SOL) under which SOL will acquire 100% of the MLT shares that it does not already own. At 30 June 2021, SOL held 3.3% of MLT shares on issue. MLT shareholders will receive scrip consideration that represents a 10% premium to MLT's pretax NTA, adjusted for final and special dividends. The dividend adjustments will include the final dividend of 8 cents per share announced on 23 July 2021 and a fully franked special dividend of ~37 cents per share if the Scheme is approved.

Based on the prices at the time of the announcement, the proposal implied a value of \$6.00 per MLT share. This represented a 9.9% premium to the MLT pre-tax NTA as at 18 July 2021 and a 20% premium to the share price. The share price has subsequently risen to be in line with the implied offer.

SCRIP CONSIDERATION

MLT shareholders will receive SOL shares, the amount of which will represent a 10% premium to the pre-tax NTA, adjusted for dividends as at the calculation date, which is expected to be set seven days before the date of the Scheme Meeting or a date agreed upon by MLT and SOL. The SOL reference price for conversion will be the lower of the VWAP price of SOL shares for one month ending on the calculation date and \$31.00. The MLT pre-tax NTA at 18 June 2021 (the NTA prior to the announcement) was \$5.46 per share.

Exchange Ratio = <u>MLT Adjusted NTA + 10%</u> SOL Reference Price x MLT Shares on Issue

CONSIDERATIONS FOR MLT SHAREHOLDERS

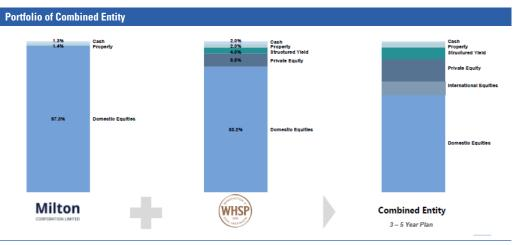
There are a number of considerations for MLT shareholders to consider. These include the following:

1) Changes to the Investment Portfolio

MLT primarily provides exposure to domestic equities. The merged portfolio is expected to be largely invested in domestic equities, however will also include exposure to international equities, unlisted companies, property and structured credit. As such, the underlying exposure of the merged entity will be more diversified than the current MLT portfolio with the exposure to unlisted companies and Structured Credit being a larger part of the portfolio of the combined entity.

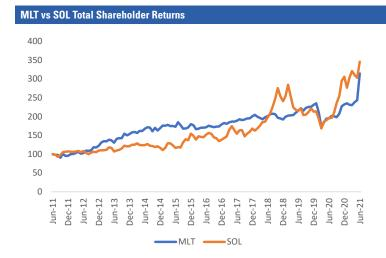
While the combined portfolio will be more diversified than the current MLT portfolio, the two companies have a similar investment philosophy and seek to generate a consistent and growing fully franked dividend stream and long-term capital growth.

SOL's has stated that the MLT investment team will be invited to remain with the group if the proposal is approved.

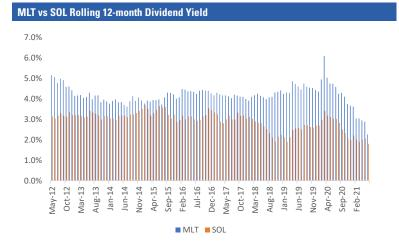


2) Return Profile of MLT vs SOL

Over the ten years to 30 June 2021, the companies have provided a different return profile to shareholders although both companies has delivered total shareholder returns (TSRs), assuming dividends are reinvested, above the ASX All Ordinaries Accumulation Index (ASX All Ords). Over the ten year period, MLT has delivered a TSR of 12.1% p.a and SOL has delivered a 13.2% p.a return. This compares to the ASX All Ords return of 9.4% p.a. SOL's returns have been more volatile than MLT's as can be seen from the below graphic.



Historically, MLT has had a higher dividend yield than SOL. This is highlighted in the below chart, which shows the rolling 12-month dividend yield for MLT and SOL over the 10 years to 30 June 2021. We note that both companies have a history of paying fully franked dividends. The cut to MLTs dividends in recent times coupled with the share price rise has seen the dividend yield for MLT reduce to be more in line with SOL.



3) Value of Franking Credits

The Offer will include a fully franked final dividend of 8 cents per share and a fully franked special dividend of ~37 cents per share as part of the offer. MLT shareholders will also be eligible for the SOL final dividend. The SOL final dividend is expected to be 36 cents per share, fully franked. Based on the exchange ratio at the time of offer, the value of the final dividend to MLT shareholders was 7 cents per share.

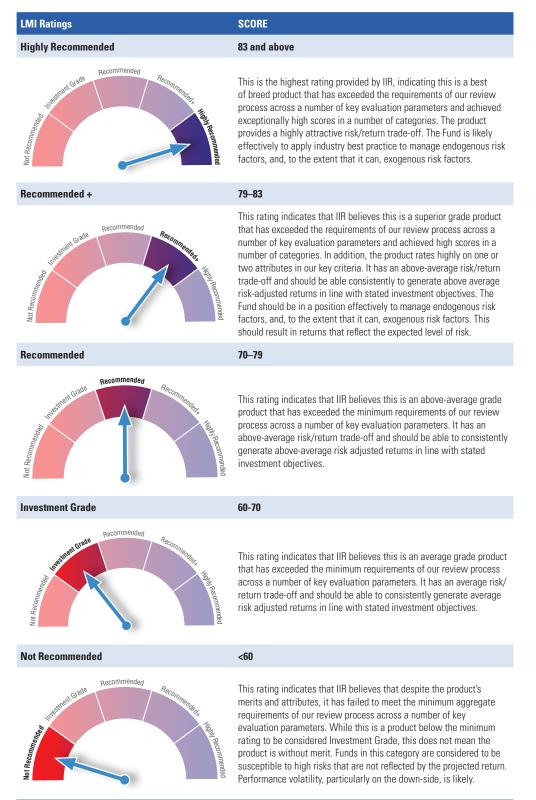
OPTIONS FOR MLT SHAREHOLDERS

MLT shareholders will have three options with respect to the proposed merger: (1) Shareholders can accept the Offer. If the Offer is accepted, shareholders will receive the scrip consideration detailed above as well as the attached fully franked dividends; (2) Shareholders can reject the Offer at the Scheme Meeting and if the proposal does not proceed the Company will continue to operate as is; or (3) No cash consideration has been provided so if shareholders do not want to participate in the Offer, shareholders can sell their shares on market and reallocate the capital. MLT is currently trading at a significant premium to pre-tax NTA so shareholders can take advantage of current prices if they are of the view the proposal will be accepted and they do not wish to have the portfolio exposure offered by the merged entity. However, shareholders will not receive the value of the franking credits from the dividend payments if shares are sold.

APPENDIX A – RATINGS PROCESS

Independent Investment Research Pty Ltd "IIR" rating system

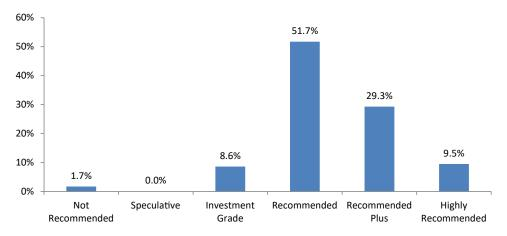
IIR has developed a framework for rating investment product offerings in Australia. Our review process gives consideration to a broad number of qualitative and quantitative factors. Essentially, the evaluation process includes the following key factors: management and underlying portfolio construction; investment management, product structure, risk management, experience and performance; fees, risks and likely outcomes.



APPENDIX B – MANAGED INVESTMENTS COVERAGE

The below graphic details the spread of ratings for managed investments rated by Independent Investment Research (IIR). The managed investments represented below include listed and unlisted managed funds, fund of funds, exchange traded funds and model portfolios.

Spread of Managed Investment Ratings





(a) Disclaimer

The information, reports, financial models, forecasts, strategies, audio broadcasts and other media (referred to as "Content" throughout this Legal Notice), provided on this web site has been prepared and issued by Altavista Research Pty Ltd trading as Independent Investment Research "IIR", Independent Investment Research Holdings Pty Ltd (ACN 155 226 074), as authorised to publish research under an Australian Financial Securities Licence (AFSL No 420170) which allows Independent Investment Research to offer financial service advice to retail and wholesale clients. Users of this web site should not act on any Content without first seeking professional advice. Whilst the Content contained on this web site has been prepared with all reasonable care from sources which we believe are reliable, no responsibility or liability is accepted by Independent Investment Research, for any errors or omissions or misstatements however caused. Any opinions, forecasts or recommendations reflect our judgement and assumptions at the date of publication or broadcast and may change without notice. Content on this web site is not and should not be construed as an offer to sell or the solicitation of an offer to purchase or subscribe for any investment. We are not aware that any user intends to rely on the Content provided or of the manner in which a user intends to use it. In preparing our Content it is not possible to take into consideration the investment objectives, financial situation or particular needs of any individual user.

Access by any user to this website does not create a client relationship between Independent Investment Research and the user. Users seeking to invest must obtain individual financial advice to determine whether recommendations are appropriate to their investment objectives, personal financial situation or particular needs, before acting on any recommendations. Any Content is not for public circulation or reproduction, whether in whole or in part and is not to be disclosed to any person other than the intended user, without the prior written consent of Independent Investment Research.

(b) Disclosure of Interest

General

Independent Investment Research, its officers, employees, consultants and its related bodies corporate have not and will not receive, whether directly or indirectly: any commission; fee; benefit; or advantage, whether pecuniary or otherwise, in connection with making any recommendation contained on this web site. Independent Investment Research, discloses that from time to time, it or its officers, employees and its related bodies corporate: may have an interest in the securities, directly or indirectly, which are the subject of these recommendations; may buy or sell securities in the companies mentioned in the Content; may effect transactions which may not be consistent with the recommendations in the Content; and/ or perform paid services for the companies that are the subject of such recommendations.

However, under no circumstances, has Independent Investment Research been influenced, either directly or indirectly, in making any recommendations contained on this web site.

Corporate Research

Independent Investment Research has or may have, received a fee either directly by a company itself or by a third party, to provide coverage and/or corporate research (the "Fee"). Where a Fee has been received, Independent Investment Research does not publish:

Buy / Hold / Sell recommendations for the security or managed investment schemes.

(c) Copyright Protection

All Content at this web site is protected by copyright. Apart from any use permitted under the Copyright Act (Cth) 1968, you must not copy, frame, modify, transmit or distribute the material at this web site, without seeking the prior written consent of the copyright owner. Content on this web site is owned by the business Independent Investment Research. Users are prohibited from copying, distributing, transmitting, displaying, publishing, selling, licensing, creating derivative works or using any content on the web site for commercial or public purposes

Copyright 2010 Independent Investment Research. All rights reserved.

(d) Trade Marks

The trade marks and logos displayed on this web site belong to Independent Investment Research or other parties. Such trade marks include registered trade marks and trade marks pending registration. Users are prohibited from using any of these trade marks, without seeking the prior written consent of IIR or such third party, which may own the trade mark content on this web site.

(e) Limitation of Liability

To the fullest extent permitted by the law, Independent Investment Research and any of its officers, employees, agents, consultants or related bodies corporate disclaim any liability, whether based in contract, tort, strict liability or otherwise, for any direct, indirect, incidental, consequential or special damages arising out of or in any way connected with the use of any Content made available on this web site by any person or entity.

(f) No Warranties

Independent Investment Research does not make any claims, promises, guarantees, representations or warranties regarding the accuracy, completeness or fitness for purpose of the Content made available on this web site. All information on this web site is provided to you on an as is basis, without warranty of any kind either express or implied. To the extent that research can be provided by third parties, Independent Investment Research makes no warranty or representation as to the accuracy or completeness of such information displayed on this site, and accepts no liability for errors or omissions arising from such third party information. To the fullest extent permitted by law, under no circumstances will Independent Investment Research be liable for any loss or damage caused by users reliance upon information obtained through this web site. It is the responsibility of the user to evaluate the accuracy, completeness or usefulness of any information, opinion, general advice or other content made available through this web site. Furthermore, Independent Investment Research does not warrant or represent that this web site is error free or free from viruses or defects. A user must do all that is necessary (including using virus checking software) to satisfy itself that accessing this website will not adversely affect its system.

For further information, please contact IIR at: client.services@ independentresearch.com.au



Independent Investment Research (Aust.) Pty Limited

SYDNEY OFFICE Level 1, 350 George Street Sydney NSW 2000 Phone: +61 2 8001 6693 Main Fax: +61 2 8072 2170 ABN 11 152 172 079

MELBOURNE OFFICE Level 7, 20–22 Albert Road South Melbourne VIC 3205 Phone: +61 3 8678 1766 Main Fax: +61 3 8678 1826

HONG KONG OFFICE 1303 COFCO Tower 262 Gloucester Road Causeway Bay, Hong Kong

DENVER OFFICE 200 Quebec Street 300-111, Denver Colorado USA Phone: +1 161 412 444 724

MAILING ADDRESS PO Box H297 Australia Square NSW 1215